



Monolight 

6328.Z.40.AC

OTHER AVAILABLE CODES		
6328.Z.27.AC	lens light colour	40° 2700K

lens

40°

Material Absorption capacity light colour 4000K (on request) Weight

Code Туре

Mounting IP rating Insulation class Control gear

Cut out for plasterb Lamp type

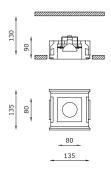
Lamp wattage Luminous efficacy Light distribution Fitting Light colour Light hole Voltage connection CRI Emergency Energy efficiency cl Note

## OPTIONAL

ON/OFF driver Trailing and leading edge driver DALI dimmable LED driver PUSH dimmable LED driver PUSH/1-10V/DALI dimmable LED driv Kit LED dimmable

Brick box

## Indoor Recessed



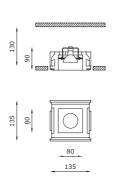
#### **TECHNICAL FEATURES**


	6328.Z.AC	6323.AC
	Downlight 90°	Downlight 90°
	AC: AirCoral®	AC: AirCoral®
ty*	2.82 m <sup>2</sup>	2.82 m <sup>2</sup>
	0.9 Kg	0.9 Kg
	Ceiling recessed	Ceiling recessed
	IP20	IP20
	111	111
	Remote constant current electronic driver (not included)	Electronic transformer (not included)
board	$145 \times 145 \text{ mm}$	$145 \times 145$ mm
bould	LED 500 mA	QR CB 51
	■□ Vf: 18 VDC	±(]
	$1 \times 9W$	~√ 1 × 50W max
,	1 × 1125 lm - 3000K	-
	Wide beam 40°	-
	-	GU5.3
	White 3000K	-
	$80 \times 80 \text{ mm}$	$80 \times 80 \text{ mm}$
n	By driver (optional)	By driver (optional)
	>90	-
	- A++	-
class	A++ On request available emergency.	A
	On request available enlergency.	-
	Other available light colours:	
	2700K, 4000K (on request).	
_		
	1 10500 5	
	cod. H8500.E	-
ng	cod. DRV0000163	cod. H8060.LED
		cod. H8060
	cod. DRV0000029	-
	cod. DRV0000026	-
vor	cod. DRV0000093	-
ver	-	cod. 0008KIT
		660. 0000MT
	cod. BR6328LT	cod. BR6323LT

For further info and other available drivers please see page 474



# Monolight Dim To Warm





Bilight 

6318.Z.27.AC

6318.Z.40.AC

OTHER AVAILABLE CODES

lens

lens

40°

40°

light colour 4000K (on request)

light colour 2700K

т	EC	H		<u>2</u> Δ
	EU		VIV	JA

Code Туре

Material Absorption capacity Weight Mounting IP rating Insulation class Control gear

Cut out for plasterb Lamp type

Lamp wattage Luminous efficacy Light distribution Fitting Light colour Light hole Voltage connection CRI Emergency Energy efficiency cla Note

## OPTIONAL

ON/OFF driver Trailing and leading edge driver DALI dimmable LED driver PUSH dimmable LED driver PUSH/1-10V/DALI dimmable LED driv Dimmable electron transformer Kit LED dimmable

#### Brick box

### **TECHNICAL FEATURES**

Code	6325.AC 4 R 40 E 98 WD
Туре	Downlight 90°
Material	AC: AirCoral®
Absorption capacity*	2.82 m <sup>2</sup>
Weight	0.9 Kg
Mounting	Ceiling recessed
IP rating	IP20
Insulation class	11
Control gear	Remote ON/OFF driver** (not included)
Cut out for plasterboard	145 × 145 mm
Lamp type	LED 350 mA
	<b>¤⊡</b> Þ Vf: 17 VDC
Lamp wattage	$1 \times 6W$
Luminous efficacy	$1 \times 600$ lm (from 1800K up to 3000K)
Light distribution	Wide beam 40°
Fitting	-
Light colour	Dimming range 1800/3000K
Light hole	80 × 80 mm
Voltage connection	By driver (optional)
CRI	>90
Emergency	-
Energy efficiency class	A++
Note	**Monolight Dim To Warm requires
	dimming: amplitude (AM) dim to warm wide range input voltage.
	wide range input voltage.

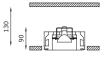
#### OPTIONAL

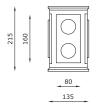
Amplitude DALI dimmable LED driver Amplitude PUSH dimmable LED driver	H8350DA.AM H8350PH.AM	
Brick box	cod. BR6325LT	

For further info and other available drivers please see page 474

208 83

## Indoor Recessed






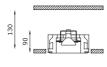
#### AL FEATURES

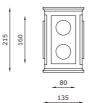
	6318.Z.AC	6313.AC
	Downlight 90°	Downlight 90°
	AC: AirCoral®	AC: AirCoral®
ty*	4.68 m <sup>2</sup>	4.68 m <sup>2</sup>
	1.3 Kg	1.3 Kg
	Ceiling recessed IP20	Ceiling recessed IP20
	IP20	IP20
	Remote constant current	Electronic transformer
	electronic driver (not included)	(not included)
board	225 × 145 mm	225 × 145 mm
	LED 500 mA	QR CB 51
	<b>≇</b> [) Vf: 2 × 18 VDC	#L
	2 × 9W	$2 \times 50W$ max
	2 × 1125 lm - 3000K	-
	Wide beam 40°	- GU5.3
	White 3000K	-
	160 × 80 mm	$160 \times 80 \text{ mm}$
n	By driver (optional)	By driver (optional)
	>90	-
		-
class	A++ Op request susilable smorraspay	A
	On request available emergency.	-
	Other available light colours:	
	2700K, 4000K (on request).	
-		
	cod. H8500.E	-
ıg	cod. DRV0000163	cod. H8060.LED cod. H8060
	cod. DRV0000029	-
	cod. DRV0000026	
vor	cod. DRV0000093	
ver nic	-	cod. H8150
	-	cod. 0008KIT
	cod. BR6318LT	cod. BR6313LT

For further info and other available drivers please see page 474



Bilight Dim To Warm





### TECHNICAL FEATURES


Cod	е
Тур	e
Mat	erial
Abs	orption capacity*
Wei	ght
Μοι	Inting
	ating
	lation class
	trol gear
	out for plasterboard
Lam	ip type
Larr	ıp wattage
Lum	ninous efficacy
Ligh	nt distribution
Fitti	ng
	nt colour
-	nt hole
	age connection
CRI	
	ergency
Ene	rgy efficiency class
Note	

6315.AC 4 R 40 E 98 WD Downlight 90°	
AC: AirCoral®	
2.82 m <sup>2</sup>	
0.9 Kg	
Ceiling recessed	
IP20	
Remote ON/OFF driver** (not included) 225 × 145 mm	
225 × 145 mm LED 350 mA	
STO NA	
2 × 6W	
$2 \times 600$ lm (from 1800K up to 3000K) Wide beam 40°	
wide beatil 40	
Dimming range 1800/3000K	
$160 \times 80 \text{ mm}$	
By driver (optional)	
>90	
-	
A++	
**Bilight Dim To Warm requires dimming:	
amplitude (AM) dim to warm wide range input voltage.	
F	

### OPTIONAL

Amplitude DALI dimmable LED driver Amplitude PUSH dimmable LED driver	H8350DA.AM H8350PH.AM
Brick box	cod. BR6318LT

For further info and other available drivers please see page 474



 $<sup>^{\</sup>ast}$  The absorption capacity per m³ calculated by the American organization TCNA (Tile Council of North America) is measured for an average room of 2.7 m in height and therefore expressed in m²

# Indoor Recessed